



YOUR UTILITIES COMPANY PROBABLY ALREADY HAS AN ASSET MANAGEMENT SYSTEM IN PLACE

Here's why ENVISION™ is better.

ENVISIONTM is a data-driven platform that automates the process of investment scenarios and forecasting. These forecasts give you ready-to-use analytics, with objective risk analysis that leverages real science and expert-informed reporting.

ENVISIONTM ensures that users get consistent, measurable and repeatable results. Our automated process does the heavy lifting for your investment planning and outcome forecasting scenarios. It quickly gives feedback on your forecasts ensuring they are data-driven and auditable so you can make better decisions, faster.

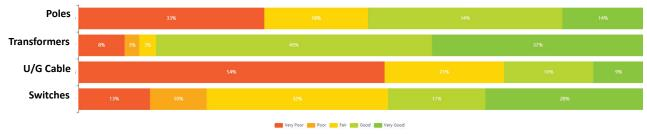
ENVISION™ evaluates interconnected systems from the ground up. We evaluate systems-level options and data so you have the intelligence you need to maintain optimal performance of your transmission and distribution infrastructure.

ENVISION™ Product Overview

Modular system architected to support different AM use-cases

· Consistent and repeatable Asset Condition Assessment studies





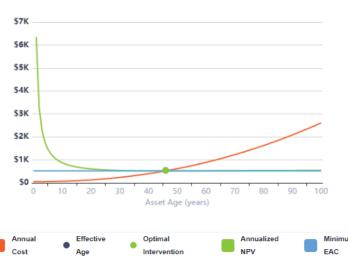


· Alignment to ISO5500x risk-based asset management

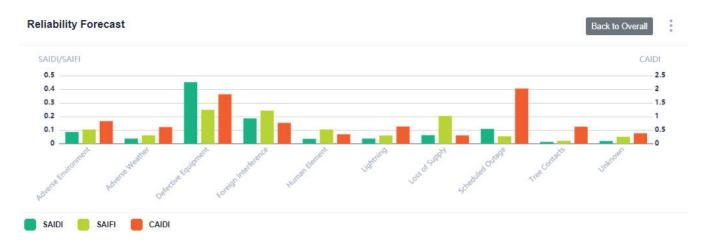


Optimal Intervention Time

- Evaluate life-cycle cost of ownership and economic end of life
- · Consistent, repeatable, ground-up evaluation



· Alignment to ISO5500x risk-based asset management





Feature Overview: Modules

"Modules" enable the core asset management workflows

- · Core asset management workflows supported by core modules
 - Analyzer: core asset management analytics
 - · Optimizer, Forecaster: investment planning and forecasting over long-term

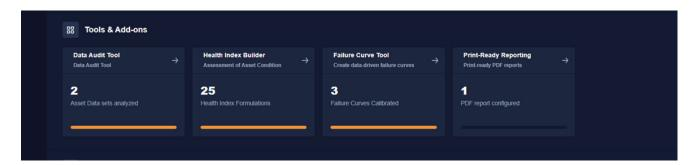


- Advanced workflows
 - · Planner (Esri Integration): project development workflow
 - · LIVE: time telemetry from the field for asset performance management

Feature Overview: Tools & Add-ons

"Tools & Add-ons" provide streamlined ways of interacting with AM inputs and

- Supporting workflow tools
 - · Data Audit: evaluate the availability and validity of planning data
 - Failure Curve Tool: automated component statistics
 - · Health Index Builder: create and manage your utilities asset health frameworks
- · Print Ready Reporting: configure turnkey reports for AMPs or other internal/external reporting needs

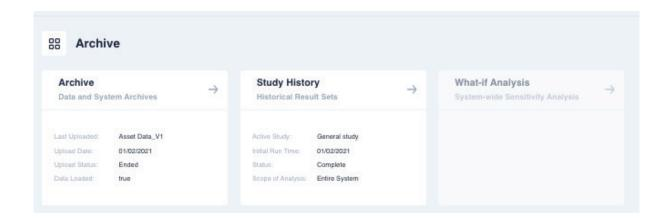




Feature Overview: Supporting Features

ENVISION™ is built to support archival and sensitivity necessary for regulated utilities

- Supporting features
 - · Archive: save all asset and evaluation data snapshots for future recall
 - · Study History: historize study scenarios, create a baseline scenario from which all planners work
 - · What-if Analysis (future): system wide sensitivity parameter analysis









Systems With Intelligence Inc. 6889 Rexwood Road, Unit #9 Mississauga, Ontario, CANADA L4V 1R2

Tel: +1-289-562-0126 **Fax:** +1-289-562-0152

General Inquiries:

info@SystemsWithIntelligence.com

Sales Inquiries:

sales@SystemsWithIntelligence.com

Product Support:

support@SystemsWithIntelligence.com

All specifications in this document are subject to change without notice.